

Student Affairs Update
William Hudson, Jr., PhD
Vice President for Student Affairs
September 16, 2021



FLORIDA
AGRICULTURAL AND
MECHANICAL
UNIVERSITY

Student On-Boarding Flow Chart

Prospective

- Target population of college ready scholars and high achievers.
- Admissions & Enrollment Management



Inquiries

- Engages, generates interest, gathered info.
- Introductory communication sent
- "Call-to-Action" correspondences follow (Apply Now!)
- Social Media
- Texting Campaigns
- Alumni Engagement
- Admissions & Enrollment Management

Applicant

- Submits Application for admission.
- Communication on next steps is initiated.
- University highlights and info sent to maintain interest
- Peer-to-peer Engagement
- Admissions & Enrollment Management

Admit

- Applicant is admitted and award letter w/ video sent
- On-boarding Deposits
- Admission Seat
- Orientation
- Housing
- Financial Aid
- Career and Prof.
- Veteran Affairs
- CeDAR
- Student Health
- CASS Admissions & Enrollment Management


Orientation

- Acclimation sessions to finalize enrollment
 - Advisement
 - Housing
 - Meal Plan
- Student Accounts
- Counseling Services
- Student Conduct
- Campus Safety
- Victim's Advocate
- CASS Admissions & Enrollment Management




Enrollment





9,179



Fall 2020 (8/26/20) Fa

Fall 2020 (Final)

Fall 2021(8/26/21)

University Housing and Financial Aid

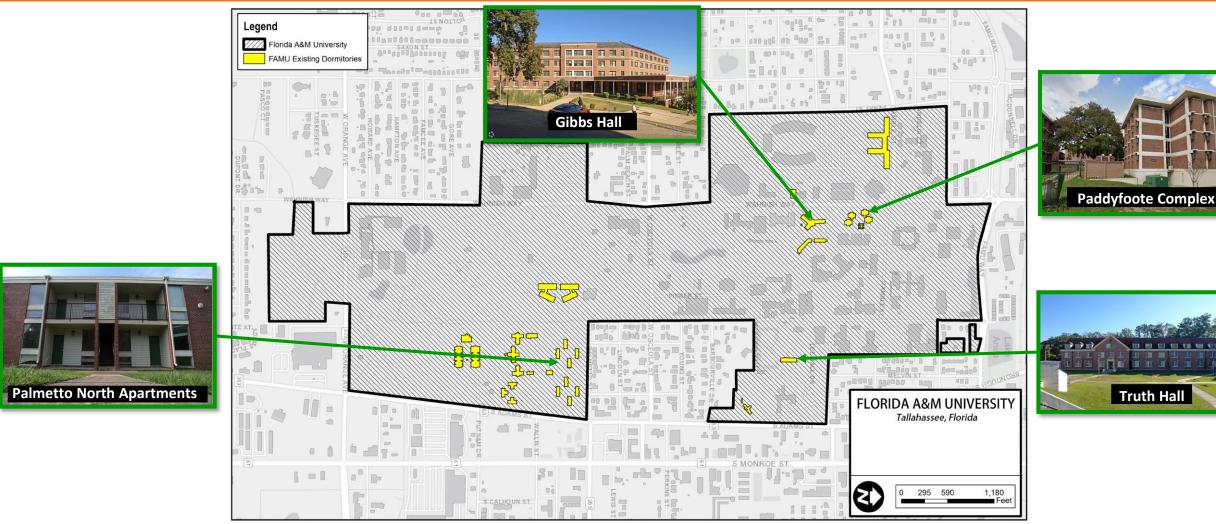


- Fall 2020 total beds available 1956, total beds assigned 1310 (83.9 %)
- Fall 2021 total beds available 2450, total beds assigned 2373 (96.8%)
- Fall 2020 7,329 students were awarded aid
- Fall 2021 9,631 student have been awarded
- > 31.41% increase in aid awarded

Demolition – Housing Facilities



Truth Hall



Demolition – Housing Facilities



Florida Agricultural & Mechanical University Housing Demolition Schedule

Building Description	Age Based on Yr Built	Year Built/ Major Renovation	Room Type	Design Capacity	Current Capacity	Estimated Start Date for Building Demolition	Estimated Finish Date for Building Demolition	Estimated Construction Cost
			Facilities To Be Demo	lished :				
Paddyfote	54	1967	co-ed s ingle	468	0	Jun-21	Dec-21	\$927,780.72
Truth	63	1958/1988	traditional double	106	0	21-Nov	Spring 2022	\$283,529.00
Palmetto Street N. Apt	47	1975/2011	2 bedroom double	219	0	Spring 2022	Fall 2022	\$572,662.00
			Future Facilities To Be D	emolished:				
Gibbs (Need Rehab)	66	1955/1989	traditional double	305	294	Spring 2022	Fall 2022	\$420,000.00
GRAND TOTAL OF REMOVED CAPICITY				1098	294		0	

Hazing Prevention



The University will facilitate hazing prevention educational seminars on the following dates:

- ➤ August 31st @ Rattler Roundup
- September 8th & 9th Risk Management & Anti-Hazing Presentation for Greek Life
- ➤ September 20th 24th National Hazing Prevention Week & National Campus Awareness
- Alivetek online hazing course will be available and required to various student entities.

Hazing Prevention



SUS Board of Governors' Regulation 6.021 mandated Annual Reporting

Summer 2020 – Spring 2021 Number of hazing incidents which required a disciplinary proceeding that resulted in the student or organization or group being found responsible for a hazing incident									
SUS Institution	Unique # of Incidents	•		# of Student group(s) responsible	# Found responsible for more than 1 incident				
FAMU	0	0	0	0	Student(s): N/A Organization(s): N/A Group(s): N/A				

